STAR RRY



DEMOGRAPHIC REPORT

2020-2021

HISPANIC 29.2%

2020-2021

WHITE 48.6%

STARRY

ASIAN 1.9% MULTIRACIAL 4.7%

> BLACK 14.6%

FAMILY AND YOUTH SERVICES



FAYS PROGRAM BYAGE

Est.

FAMILY AND YOUTH

SUCCESS PROGRAM

Divorced 19.4%

Living Together 2.5%

Never Married

15.7%

Separated 9.2%

Married 50.5%

September 2020 - August 2021

BY CAREGIVER MARITAL STATUS

FAYS FAMILIES EOGRAPHIC BY AREA



Round Rock/Georgetown

FAYS YOUTH BYGENDER

Male 45.9%

Female 54.1%

STARRY

0

FOSTER CARE PROGRAM

BY RACE AND ETHNICITY

Hispanic 24%

Black or Biracial

42%

STARRY

Asian 1%

White

33%

June 1, 2020- May 31, 2021

YOUTH SERVED

YOUTH SERVED BY AGE

14-17yo 10%

10-13yo 5%

6-9yo 10%

FOSTER CARE PROGRAM

0-5yo

75%

YOUTH SERVED BY GENDER

Male 49%

Female 51%

FOSTER CARE PROGRAM

FAMILIES LICENSED BY COUNTY

Bell Hays 6.7% 6.7%

Travis 30%

> Bastrop 3.3%

Williamson 53.3%

FOSTER CARE PROGRAM

FATHERS SERVED



Hispanic 41.4% White 35.4%

Black 23.2%

FATHERHOOD PROGRAM

MARITAL STATUS



Widowed 13.3% Divorced 13.3%

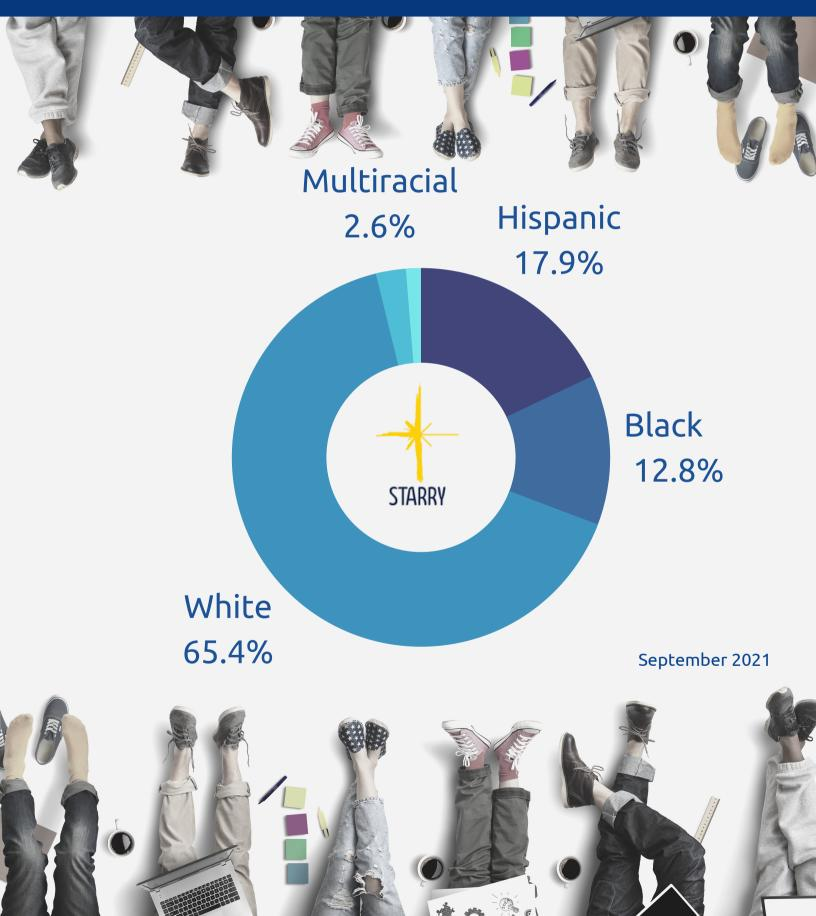
Never Married 6.7%

> Seperated 20%


> > Married 46.7%

FATHERHOOD PROGRAM

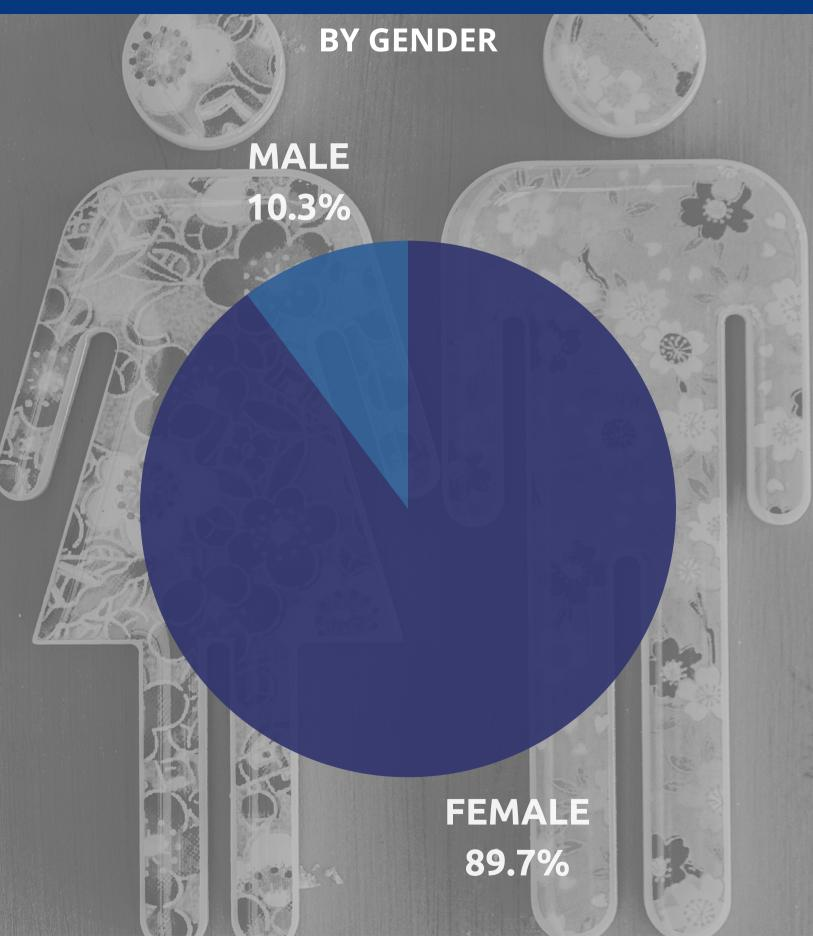
BY RACE AND ETHNICITY



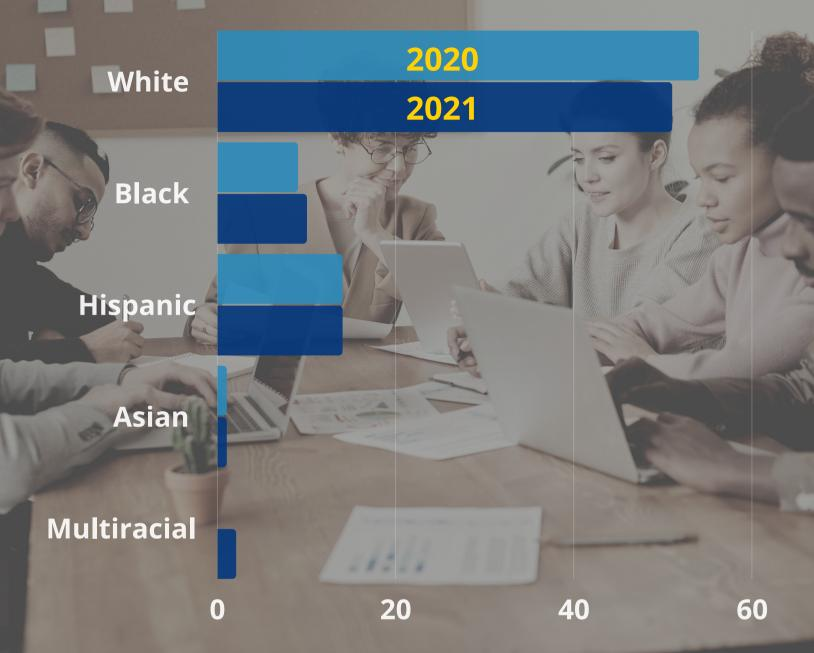
BY AGE



SEPTEMBER 2021



SEPTEMBER 2021



"Inclusion is not a matter of political correctness. It is the key to growth."

- JESSE JACKSON



FAYS- WICHITA FALLS

FAYS- MCKINNEY

FAYS- STEPHENVILLE



FAYS-WACO

FAYS- TEMPLE/KILLEEN



FAYS- GEORGETOWN



FATHERHOOD





FOSTER CARE







ALL STARRY PROGRAMS ARE PARTIALLY FUNDED THROUGH CONTRACTS WITH DFPS



For your commitment to increasing diversity, equity, inclusion, and access in service and service provision at STARRY,

STARRY

"A diverse mix of voices leads to better discussions,

decisions, and outcomes for everyone.

- SUNDAR PICHAI